

22-23 Climate Survey for Parents/Guardians

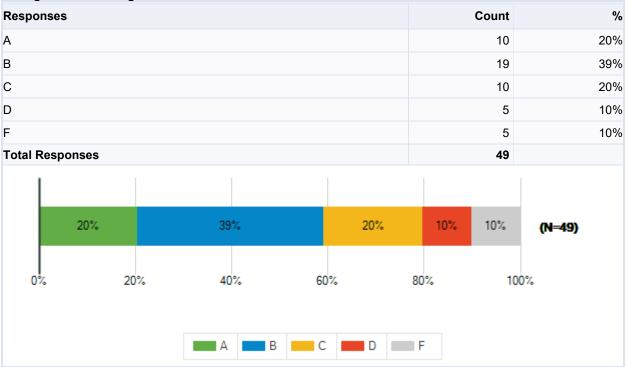
Survey Results

George Junior High

Lamar Consolidated ISD February 1 - 22, 2023



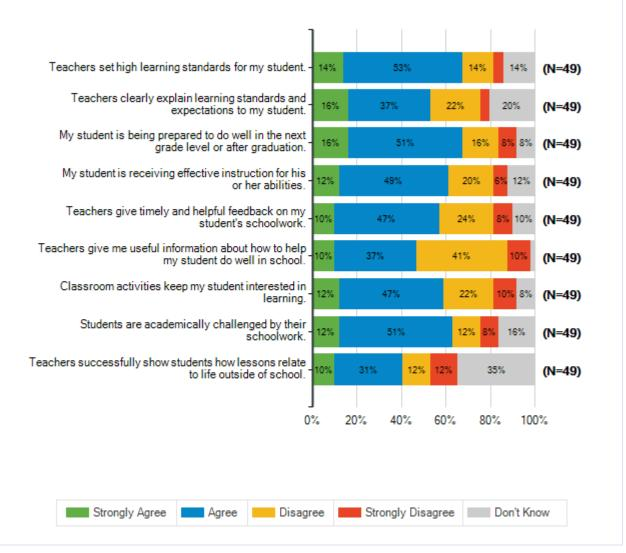
Students receive grades of A, B, C, D or F to report the quality of their work. What grade would you give the overall quality of the education at your student's school? On this scale, A represents outstanding, C is average and F is failing.



How strongly do you agree or disagree with each of the following statements?

Below are statements about the quality of education your student receives at this school. As you respond, please think about your experiences this school year.

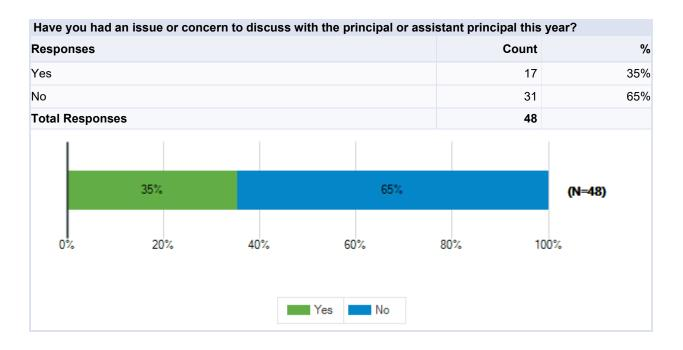
		Strongly Agree	Agree	Disagree	Strongly Disagree	Don't Know	Total Responses
	Teachers set high learning	7	26	7	2	7	
(a)	standards for my student.	14%	53%	14%	4%	14%	49
	Teachers clearly explain	8	18	11	2	10	
(b)	learning standards and expectations to my student.	16%	37%	22%	4%	20%	49
	My student is being prepared	8	25	8	4	4	
(c)	to do well in the next grade level or after graduation.	16%	51%	16%	8%	8%	49
	My student is receiving	6	24	10	3	6	
(d)	effective instruction for his or her abilities.	12%	49%	20%	6%	12%	49
	Teachers give timely and	5	23	12	4	5	
(e)	helpful feedback on my student's schoolwork.	10%	47%	24%	8%	10%	49
	Teachers give me useful	5	18	20	5	1	
(f)	information about how to help my student do well in school.	10%	37%	41%	10%	2%	49
	Classroom activities keep my	6	23	11	5	4	
(g)	student interested in learning.	12%	47%	22%	10%	8%	49
	Students are academically	6	25	6	4	8	
(h)	challenged by their schoolwork.	12%	51%	12%	8%	16%	49
	Teachers successfully show	5	15	6	6	17	
(i)	students how lessons relate to life outside of school.	10%	31%	12%	12%	35%	49



		Strongly Agree	Agree	Disagree	Strongly Disagree	Don't Know	Total Responses
	There is a teacher, counselor, or other staff member to	12	23	3	4	7	
	whom my student can go to for help with a school problem.	24%	47%	6%	8%	14%	49
	There is a teacher, counselor, or other staff member to	13	17	5	4	10	
b)	whom my student can go to for help with a personal problem.	27%	35%	10%	8%	20%	49
	Students receive the support they need to prepare for the	6	24	8	4	7	
(c)	next grade level/life after high school.	12%	49%	16%	8%	14%	49
	This school offers students a	7	30	4	2	6	
d)	variety of extracurricular activities.	14%	61%	8%	4%	12%	49
	There is a teacher, counse to whom my student can go There is a teacher, counse to whom my student can go to	o to for help wi	ith a school - problem. taff member a personal -	24% 27%	47% 35% 10%		N=49) N=49)
	Students receive the suppor the next grade le	t they need to evel/life after h	problem. prepare for high school 1	2% 49	% 165	6 8% 14% (N=49)
	This school o	ffers students extracurricul		14%	61%	<mark>8%</mark> 12% (N=49)
			0%	20% 4	0% 60%	80% 100%	

		Strongly Agree	Agree	Disagree	Strongly Disagree	Don't Know	Total Response
	My student receives support	7	21	12	2	6	
	that addresses his or her individual needs.	15%	44%	25%	4%	13%	48
		7	24	6	3	9	
b)	My student's teacher(s) is/are available when needed.	14%	49%	12%	6%	18%	49
	My student is able to	9	23	8	4	5	
	complete all of his/her assignments in a timely manner.	18%	47%	16%	8%	10%	49
	My student receives support		es his or her idual needs.	15% 44	% 25	% 13% (N=48)
	My student receives support My student's teacher(s) is/ar	indivi	idual needs. ⁻				N=48) N=49)
	My student's teacher(s) is/an My student is able	indivi e available w	idual needs		9% 125	6 % 18% (
	My student's teacher(s) is/an My student is able	indivi e available w to complete a	idual needs	14% 4	9% 125	6 % 18% (N=49)

		Strongly Agree	Agree	Disagree	Strongly Disagree	Don't Know	Total Responses
	The principal and assistant	8	22	7	5	7	
(a)	principal(s) make decisions that are in the best interests of all students.	16%	45%	14%	10%	14%	49
	The principal and assistant principal(s) clearly	8	28	7	2	4	- 40
(b)	communicate the school's goals for the upcoming school year.	16%	57%	14%	4%	8%	49
	The principal and assistant principal(s) are visible on	12	18	4	2	11	
(c)	campus throughout the school day.	26%	38%	9%	4%	23%	47
	The principal and assistant	13	22	2	0	11	
(d)	principal(s) are visible at school events.	27%	46%	4%	0%	23%	48
	The principal and as						
	The principal and as decisions that are		terests of all -	16% 4	5% 14%	10% 14% ((N=49)
		in the best in istant princip 's goals for th	terests of all - students. bal(s) clearly ne upcoming -	16% 4 16%	5% 14% 57%		N=49) N=49)
	decisions that are The principal and ass	in the best in istant princip 's goals for th	terests of all - students. bal(s) clearly				
	decisions that are The principal and ass	in the best in istant princip 's goals for th ant principal (s	terests of all - students. bal(s) clearly ne upcoming - school year. s) are visible			14% 8% (
	decisions that are The principal and ass communicate the school The principal and assista	in the best in istant princip 's goals for th ant principal (s iroughout the ant principal (s	terests of all - students. bal(s) clearly ne upcoming - school year. s) are visible school day.	16%	57%	14% 8% (23% (N=49)
	decisions that are The principal and ass communicate the school The principal and assista on campus th	in the best in istant princip 's goals for th ant principal (s iroughout the ant principal (s	terests of all - students. bal(s) clearly ne upcoming - school year. s) are visible school day.	16%	57%	14% 8% (23% ((N=49) (N=47)

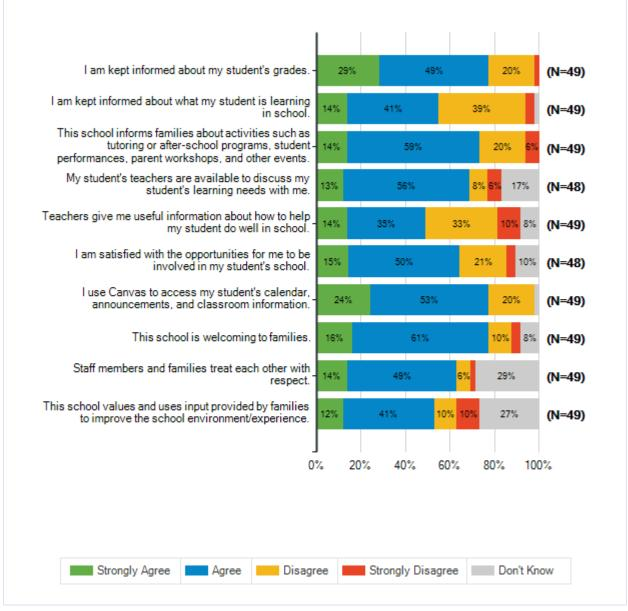


	ıbsp hen you have had an issue o	r concern to	o discuss with	n a school ad	ministrator		
		Strongly Agree	Agree	Disagree	Strongly Disagree	Don't Know	Total Responses
	ha an dha suga asallabla ta	3	7	4	3	0	
a)	he or she was available to talk to you.	18%	41%	24%	18%	0%	17
	he or she was courteous	2	9	3	2	1	
b)	and listened to your concerns.	12%	53%	18%	12%	6%	17
	he or she responded to	3	8	4	1	1	
c)	your concerns in a professional manner.	18%	47%	24%	6%	6%	17
	he or she resolved your	2	4	5	5	1	
d)	concerns.	12%	24%	29%	29%	6%	17
	he or she wa	as available to	o talk to you	18% 41	1% 24	% 18% (N=17)
	he or she was court	teous and list	concerns. 1	2% 53	3% 1	12% 6% (N=17)
	he or she respon	ided to your co professio	oncerns in a _ onal manner	18%	47%	24% 6%6% (N=17)
	he or sh	e resolved yo	ur concerns 1	2% 24%	29%	29% <mark>6% (</mark>	N=17)
	he or sh	e resolved yo	ur concerns 1	2% 24%	29%	29% 6% (N=17)
	he or sh	e resolved yo	ur concerns 1		29%	29% 6% (80% 100%	

How strongly do you agree or disagree with each of the following statements?

Below are statements about the relationship between you and your student's school. As you respond, please think about your experiences this school year.

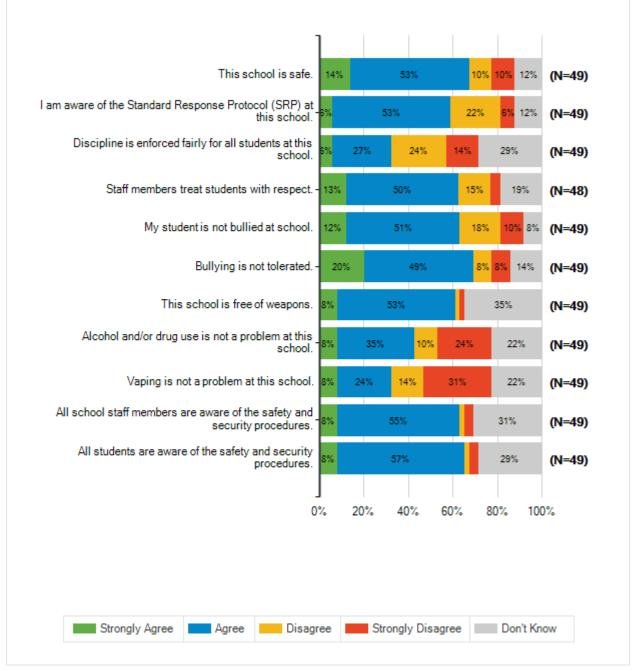
		Strongly Agree	Agree	Disagree	Strongly Disagree	Don't Know	Total Responses
	I am kept informed about my	14	24	10	1	0	
(a)	student's grades.	29%	49%	20%	2%	0%	49
	I am kept informed about	7	20	19	2	1	
(b)	what my student is learning in school.	14%	41%	39%	4%	2%	49
	This school informs families about activities such as utoring or after-school	7	29	10	3	0	
(c)	programs, student performances, parent workshops, and other events.	14%	59%	20%	6%	0%	49
	My student's teachers are available to discuss my	6	27	4	3	8	
(d)	student's learning needs with me.	13%	56%	8%	6%	17%	48
	Teachers give me useful	7	17	16	5	4	
(e)	information about how to help my student do well in school.	14%	35%	33%	10%	8%	49
	I am satisfied with the	7	24	10	2	5	
(f)	opportunities for me to be involved in my student's school.	15%	50%	21%	4%	10%	48
	I use Canvas to access my	12	26	10	0	1	
(g)	student's calendar, announcements, and classroom information.	24%	53%	20%	0%	2%	49
	This sub-sub-sub-sub-sub-sub-sub-sub-sub-sub-	8	30	5	2	4	
(h)	This school is welcoming to families.	16%	61%	10%	4%	8%	49
	o	7	24	3	1	14	
(i)	Staff members and families treat each other with respect.	14%	49%	6%	2%	29%	49
	This school values and uses input provided by families to	6	20	5	5	13	
(j)	improve the school environment/experience.	12%	41%	10%	10%	27%	49



How strongly do you agree or disagree with each of the following statements?

Below are statements related to safety and behavior. As you respond, please think about your experiences this school year.

		Strongly Agree	Agree	Disagree	Strongly Disagree	Don't Know	Total Responses
		7	26	5	5	6	
(a)	This school is safe.	14%	53%	10%	10%	12%	49
	I am aware of the Standard	3	26	11	3	6	
b)	Response Protocol (SRP) at this school.	6%	53%	22%	6%	12%	49
	Dissipling is suffered fairly for	3	13	12	7	14	
c)	Discipline is enforced fairly for all students at this school.	6%	27%	24%	14%	29%	49
	Staff members treat students	6	24	7	2	9	
d)	with respect.	13%	50%	15%	4%	19%	48
		6	25	9	5	4	
e)	My student is not bullied at school.	12%	51%	18%	10%	8%	49
		10	24	4	4	7	
(f)	Bullying is not tolerated.	20%	49%	8%	8%	14%	49
	This school is free of	4	26	1	1	17	
g)	weapons.	8%	53%	2%	2%	35%	49
	Alcohol and/or drug use is not	4	17	5	12	11	
h)	a problem at this school.	8%	35%	10%	24%	22%	49
	Vaping is not a problem at	4	12	7	15	11	
(i)	this school.	8%	24%	14%	31%	22%	49
	All school staff members are	4	27	1	2	15	
(j)	aware of the safety and security procedures.	8%	55%	2%	4%	31%	49
	All students are aware of the	4	28	1	2	14	
(k)	safety and security procedures.	8%	57%	2%	4%	29%	49



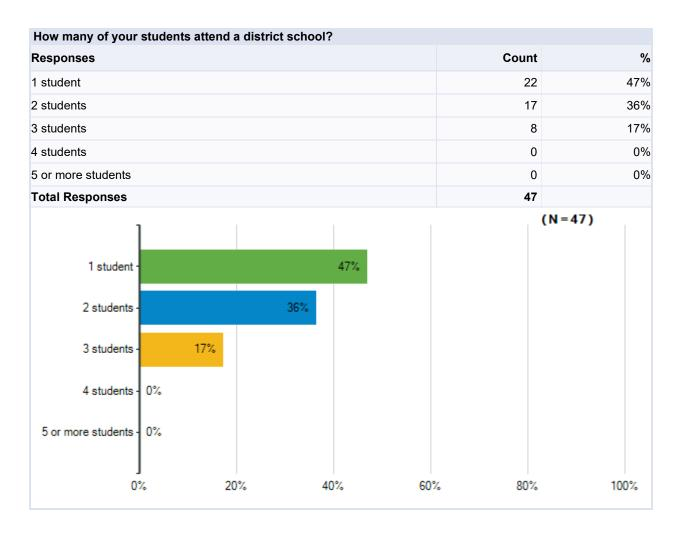
		Strongly Agree	Agree	Disagree	Strongly Disagree	Don't Know	Total Responses
		9	33	1	2	4	
a)	My student's school is clean.	18%	67%	2%	4%	8%	49
		10	26	1	2	10	
b)	My student has the resources needed for classes.	20%	53%	2%	4%	20%	49
	My student's school is well- maintained, with working air	8	34	0	2	5	
c)	conditioning and heat, adequate lighting, and well- kept grounds.	16%	69%	0%	4%	10%	49
	му	student's sch	oor is crean.	18%	67%	8% (N=49)
	My student has the resou	irces needed	for classes	20%	53%	20% (N=49)
	My student's school is well- air conditioning and he	at, adequate l		16%	69%	10% (N=49)
		at, adequate l	lighting, and -	16%	69%	10% (N=49)

Culture and ClimateThinking about George Junior High , how strongly do you agree or disagree with each of the following statements?

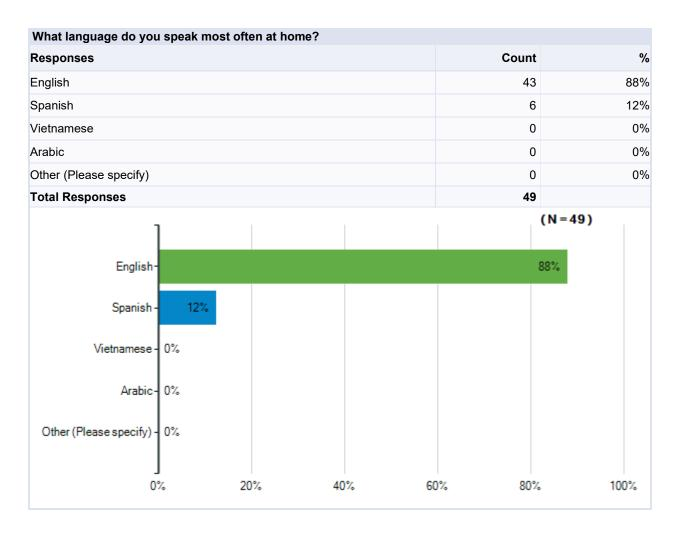
Culture and ClimateThinking about George Junior High , how strongly do you agree or disagree with each of the following statements?

		Strongly Agree	Agree	Disagree	Strongly Disagree	Don't Know	Total Responses
	School leaders and staff at my student's school are	11	27	2	1	8	
(a)	welcoming to families of all cultures.	22%	55%	4%	2%	16%	49
	School leaders and staff at my student's school are	12	26	2	1	7	
(b)	welcoming to families of all economic backgrounds.	25%	54%	4%	2%	15%	48
	School leaders and staff at my student's school are	12	25	2	1	8	
(c)	welcoming to families of all races/ethnicities.	25%	52%	4%	2%	17%	48
	School leaders and staff at my student's school are	11	26	3	1	8	
(d)	welcoming to families of all religions.	22%	53%	6%	2%	16%	49
	School leaders and staff at my student's school are	11	32	1	1	4	
(e)	welcoming to families who speak languages other than English.	22%	65%	2%	2%	8%	49
	School leaders and staff welcoming	at my student's to families of a	school are _ all cultures.	22%	55%	16% (N=49)
	School leaders and staff						
	welcoming to families of a			25%	54%	15% (N=48)
	welcoming to families of a			25%	54%	15% (
	welcoming to families of a School leaders and staff welcoming to famil	Il economic ba at my student's	ckgrounds. ⁻ school are	25% 25%	54% 52%		
	School leaders and staff welcoming to famil	II economic ba at my student's ies of all races/	school are ethnicities.			17% (N=48)
	School leaders and staff welcoming to famil	Il economic ba at my student's ies of all races/ at my student's to families of a at my student's	ckgrounds. school are ethnicities. school are Il religions. school are	25%	52%	17% (6% 16% (N=48) N=48)
	School leaders and staff welcoming to famil School leaders and staff welcoming School leaders and staff	Il economic ba at my student's ies of all races/ at my student's to families of a at my student's	school are ethnicities. school are Il religions. school are	25% 22% 22%	52% 53%	17% (6% 16% (N=48) N=48) N=49) N=49)

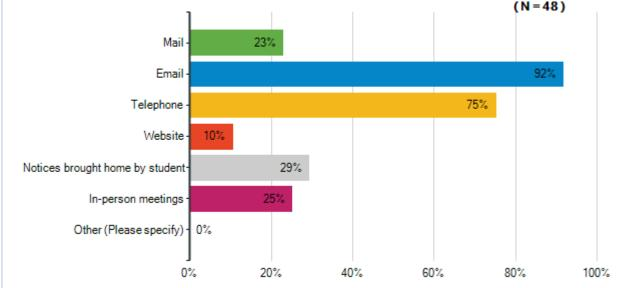
Responses				Count	9
Pre-Kindergarten				0	0%
Kindergarten				0	0%
Grade 1				0	0%
Grade 2				0	0%
Grade 3				0	0%
Grade 4				0	
Grade 5	0				
Grade 6	0				
Grade 7				27	
Grade 8				21	
Grade 9				0	
Grade 10				0	
Grade 11				0	
Grade 12				0	
Total Responses				48	(N=48)
Pre-Kindergarten - Kindergarten - Grade 1 - Grade 2 - 0% Grade 3 - 0% Grade 4 - 0% Grade 5 - 0% Grade 6 - 0% Grade 7 - Grade 8 - Grade 9 - 0% Grade 10 - 0%		44%	56%		
Grade 11 0% Grade 12 0% 0%	20%	40%	60	% 80%	100%



nbsp loes your student receive any of the following services at this	school?		
bes your student receive any of the following services at this	Yes	No	Total Responses
	11	37	Reeponee
a) Special Education	23%	77%	48
	3	42	
o) English Language Learner	7%	93%	45
	15	30	
;) Gifted Education	33%	67%	45
	11	35	
I) Disability Accommodations (504 Plan)	24%	76%	46
Special Education- 23%	77%		(N=48)
Special Education- 23%	77%		(N=48)
English Language Learner -7%	93%		(N=45)
Gifted Education - 33%	671	6	(N=45)
Disability Accommodations (504 Plan)- 24%	76%		(N=46)
0% 20%	60% 60%	80% 10	00%
Yes No			



What are the best ways for the school to communicate with you about your student's education?						
Responses	Count	%				
Mail	11	23%				
Email	44	92%				
Telephone	36	75%				
Website	5	10%				
Notices brought home by student	14	29%				
In-person meetings	12	25%				
Other (Please specify)	0	0%				
Total Unique Responses	48					
Total Responses	122					
		(N - 49)				



Note: Multiple answers per participant possible. Percentages added may exceed 100 since a participant may select more than one answer for this question.

How did you learn about this survey?		
Responses	Count	%
Email	43	91%
District All-Call system (Skylert)	1	2%
District website	0	0%
Facebook	0	0%
Twitter	0	0%
Notice brought home by student	1	2%
From another parent	0	0%
From a District employee	0	0%
Local news media (TV, radio, newspaper, website)	0	0%
Other (Please specify)	2	4%
Total Responses	47	
1	()	1=47)
Email -		91%
District All-Call system (Skylert) - 2%		
District website- 0%		
Facebook- 0%		
Twitter- 0%		
Notice brought home by student- 2%		
From another parent - 0%		
From a District employee- 0%		
Local news media (TV, radio, newspaper, website) - 0%		
Other (Please specify) - 4%		
L	% 60% 8	30% 100%